



## UNIVERSITY OF CAMBRIDGE INTERNATIONAL EXAMINATIONS International General Certificate of Secondary Education

			0500/00
CENTRE NUMBER		CANDIDATE NUMBER	
CANDIDATE NAME			

**MATHEMATICS** 

0580/32

Paper 3 (Core)

October/November 2012

2 hours

Candidates answer on the Question Paper.

Additional Materials:

Electronic calculator
Mathematical tables (optional)

Geometrical instruments Tracing paper (optional)

## **READ THESE INSTRUCTIONS FIRST**

Write your Centre number, candidate number and name on all the work you hand in.

Write in dark blue or black pen.

You may use a pencil for any diagrams or graphs.

Do not use staples, paper clips, highlighters, glue or correction fluid.

DO NOT WRITE IN ANY BARCODES.

Answer all questions.

If working is needed for any question it must be shown below that question.

Electronic calculators should be used.

If the degree of accuracy is not specified in the question, and if the answer is not exact, give the answer to three significant figures. Give answers in degrees to one decimal place.

For  $\pi$ , use either your calculator value or 3.142.

At the end of the examination, fasten all your work securely together.

The number of marks is given in brackets [ ] at the end of each question or part question.

The total of the marks for this paper is 104.



			2	
1	An	area	of 94 500 m <sup>2</sup> in a city is developed.	
	(a)	The	e area is divided into housing, shops and a park in the ratio	
			housing: shops: park = $7:6:5$ .	
		(i)	Show that the area of the park is 26250 m <sup>2</sup> .	
			Answer(a)(i)	
				[2]
		(ii)	Calculate the area for housing.	
			Answer(a)(ii) $m^2$ [	[1]
	(b)	The	e diagram shows the children's playground in the park.	
	(6)	1110	76 m	
			NOT TO	
		,	SCALE 45 m	
		_	45 111	
			100 m	
		(i)	Calculate the area of the playground.	
			$Answer(b)(i) \qquad m^2  [$	[2]
		(ii)	What fraction of the area of the park does the playground occupy?	. ј
		` '	1 1 10 10	

Answer(b)(ii)

[1]

For Examiner's Use

(c)	Buildings occupy 30 625 m <sup>2</sup> of the area for housing.	
	Calculate the percentage of the area for housing occupied by buildings.	
	Answer(c)	% [1]
(d)	Of the buildings, $\frac{5}{12}$ are bungalows and $\frac{3}{8}$ are houses.	
	The rest of the buildings are apartments.	
	(i) Complete these equivalent fractions.	
	$\frac{5}{12} = \frac{3}{24}$ $\frac{3}{8} = \frac{3}{24}$	[2]
	(ii) Show that $\frac{5}{24}$ of the buildings are apartments.	
	Answer(d)(ii)	
		[1]
(	(iii) There are 120 buildings altogether.	
	Work out the number of houses.	
	Answer(d)(iii)	[1]

2 (a) The table shows some values of the function

$$y = x - \frac{8}{x}.$$

For Examiner's Use

х	-8	-6	-5	-4	-2	-1	1	2	4	5	6	8
y	-7	-4.7	-3.4	-2		7		-2		3.4	4.7	7

(i) Complete the table. [3]

(ii) On the grid on the opposite page, draw the graph of  $y = x - \frac{8}{x}$  for  $-8 \le x \le -1, 1 \le x \le 8$ . [5]

(iii) Write down the order of rotational symmetry of the graph.

Answer(a)(iii) [1]

(iv) Use your graph to solve the equation  $x - \frac{8}{x} = 0$ .

**(b) (i)** Write down the gradient of the line  $y = \frac{1}{2}x + 1$ .

(ii) Complete the table below for the line  $y = \frac{1}{2}x + 1$ .

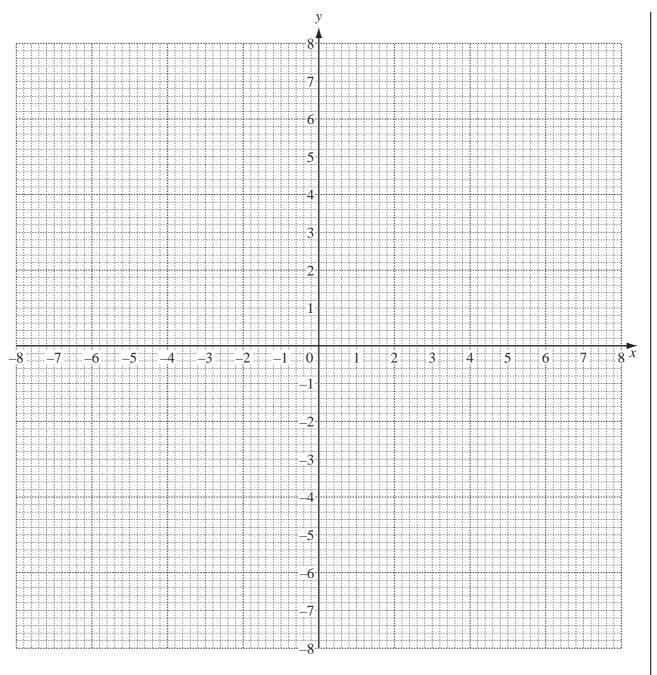
x	-8	-4	0	4	8
у	-3			3	

[2]

(iii) On the grid, draw the line 
$$y = \frac{1}{2}x + 1$$
 for  $-8 \le x \le 8$ . [1]

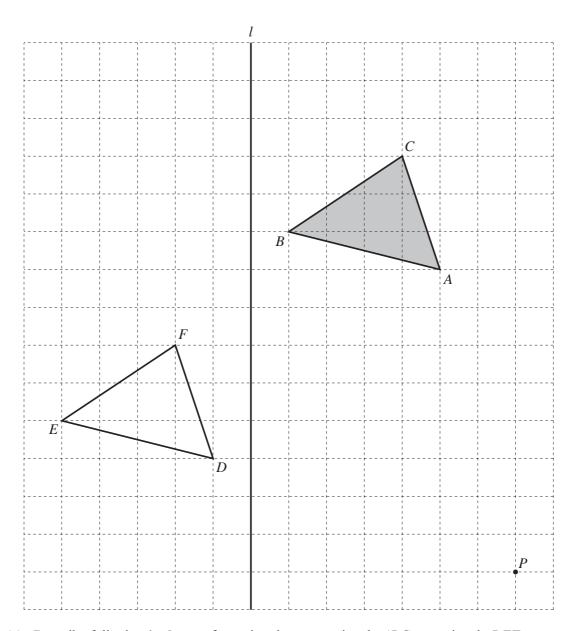
(c) Write down the co-ordinates of the points of intersection of  $y = x - \frac{8}{x}$  and  $y = \frac{1}{2}x + 1$ .

© UCLES 2012



3

For Examiner's Use



(a) Describe fully the **single** transformation that maps triangle ABC onto triangle DEF.

Answer(a) [2]

(b) (i) Reflect triangle ABC in the line l.

Label the image M. [1]

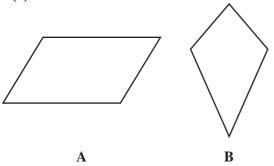
(ii) Rotate triangle ABC through 90° clockwise about vertex A. Label the image T. [2]

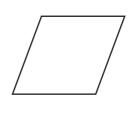
(c) Triangle *DEF* is enlarged by scale factor 2. The image of vertex *D* is the point labelled *P* on the grid.

Mark the image of vertex E. Label this point Q. Mark the image of vertex F. Label this point R.

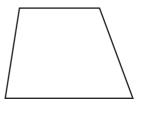
[2]

4 (a)





 $\mathbf{C}$ 



D

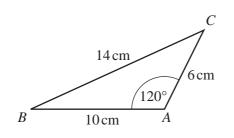
[8]

For Examiner's Use

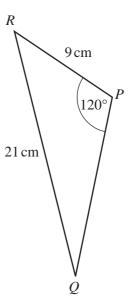
Complete the table for each of the different quadrilaterals A, B, C and D.

Quadrilateral	Mathematical name	Number of lines of symmetry
A		
В		
С		
D		

**(b)** 



NOT TO SCALE



The two triangles are similar.

(i) Write down the angle in triangle PQR that corresponds to angle B in triangle ABC.

Answer(b)(i) Angle [1]

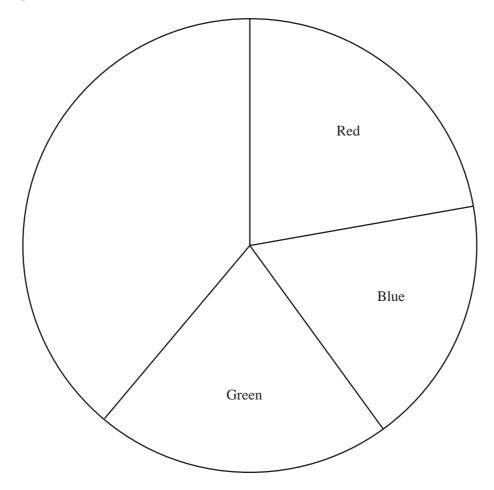
(ii) Work out PQ.

Answer(b)(ii) PQ = cm [2]

5 (a) The colours of the cars at a car centre are red, blue, green, black and white.

The pie chart shows some information about the number of cars of each colour.

For Examiner's Use



(i)	There	ara 6	n rad	carc
(1)	- i nere	are o	o rea	cars.

Show that the total number of cars is 270.

Answer(a)(i)

[2]

(ii) Calculate the number of blue cars and the number of green cars.

Answer(a)(ii) Blue

Green [3]

1	$(\mathbf{h})$	١.	There	are	39	h	lack	cars
٨	(U)	,	THUL	arc	2)	U.	lack	cars

′	:\	Coloulata	the coster	anala i	in tha	nia ahart	for the	blook	00#0
l	IJ	Calculate	the sector	angie	m uic	pie chari	101 tile	Diack (	cars.

For
Examiner's
IIco

Answer(b)(i) [2]

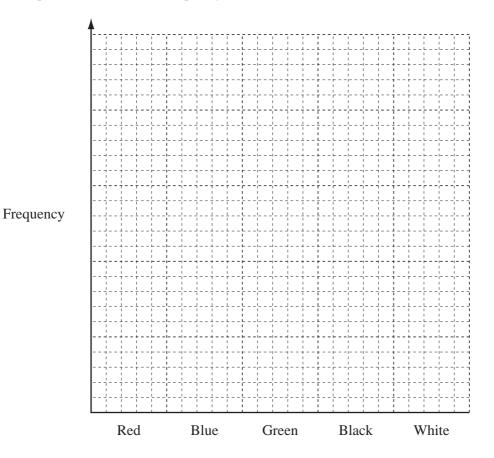
(ii) Complete the pie chart. Label each of your sectors.

[2]

(c) The manager asked 100 people which colour of car they prefer. The results are shown in the table.

Red	Blue	Green	Black	White
25	40	6	16	13

(i) On the grid, draw a bar chart to show this information. Complete the scale on the frequency axis.



[3]

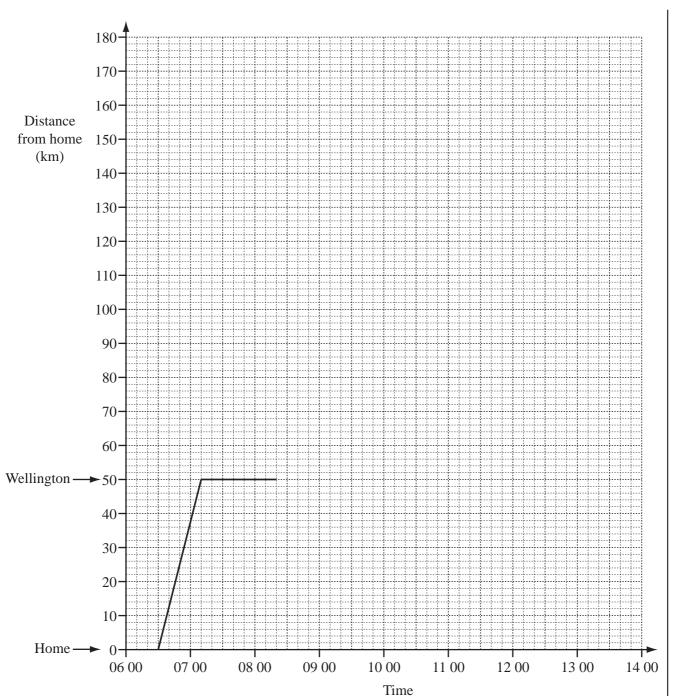
(ii) The manager uses the results when she orders 900 cars, in these colours, for the next year.

How many blue cars do you expect her to order?

*Answer(c)*(ii) \_\_\_\_\_ [2]

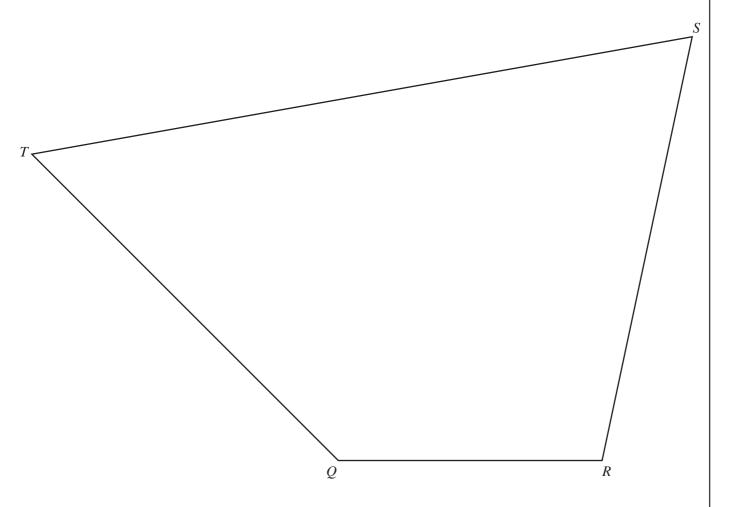
6

Johno travelled from his home on the North Island of New Zealand to Blenheim on the South Island. He left home at 0630 and drove 50 km to Wellington where he waited for the 0820 ferry.	For Examiner's Use
(a) Use information from the travel graph opposite to write down	
(i) the time Johno arrived at Wellington,	
Answer(a)(i)[1]	
(ii) the number of hours and minutes that he waited in Wellington for the 08 20 ferry.	
Answer(a)(ii) h min [1]	
<b>(b)</b> The ferry left Wellington at 08 20 and sailed 92 km to Picton on the South Island. The ferry arrived at 11 40.	
On the travel graph, show the ferry journey. [1]	
(c) Johno waited 20 minutes to get off the ferry. He then drove for 30 minutes at an average speed of 40 km/h to Blenheim.	
Complete the travel graph for his journey.	
[3]	
(d) Calculate his average speed, in km/h, for the whole journey from his home to Blenheim.	
<i>Answer(d)</i> km/h [2]	
(e) Another ferry left Picton at 1010 and arrived at Wellington at 1320.	
(i) On the travel graph, show the journey of this ferry. [2]	
(ii) How far were the two ferries from Wellington when they passed each other?	
<i>Answer(e)</i> (ii) km [1]	



7 The diagram shows the plan of a field *QRST*. The scale is 1 centimetre represents 10 metres.

Examiner's Use



Scale: 1 cm = 10 m

(a) Nothing is grown within 35 metres of T.

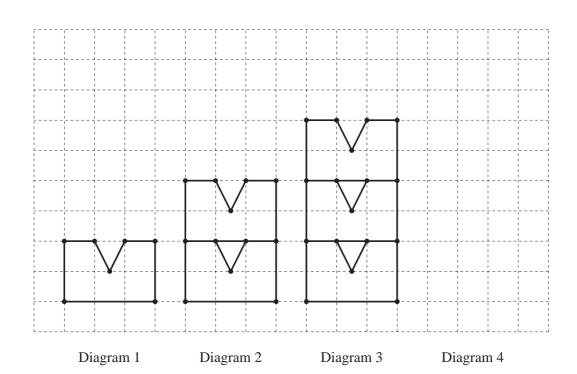
Construct the boundary, inside *QRST*, of the region where nothing is grown.

[2]

(b)		e a straight edge and compasses only for the constructions in parts (b)(i) and (b)(ii) ave in all your construction arcs.	١.			
	(i) Construct the bisector of angle <i>RQT</i> .  Draw your line to meet the side <i>ST</i> .					
	(ii)	Construct the locus of points equidistant from $Q$ and from $R$ . Draw your line to meet the side $ST$ .	[2]			
(c)	Flov	wers are grown in the region				
		<ul> <li>nearer to QR than to QT</li> <li>and</li> <li>nearer to Q than to R.</li> </ul>				
	(i)	Label this region $F$ .	[1]			
	(ii)	Calculate the actual area in which flowers are grown. Give your answer in square metres.				
		Answer(c)(ii) n	n <sup>2</sup> [4]			

8

For Examiner's Use



(a) This pattern of diagrams forms a sequence.

(i) On the grid, draw Diagram 4.

[1]

(ii) Complete this table.

Diagram	1	2	3	4	5
Number of dots	7	12			

[2]

- **(b)** How many dots will there be in
  - (i) Diagram n,

*Answer(b)*(i) [2]

(ii) Diagram 29.

*Answer(b)*(ii) [1]

(c) There are either 2 lines or 3 lines meeting at the dots in the Diagrams.					
In Diagram 1 there are 0 dots where 3 lines meet.					
In Diagram 2 there are 4 dots where 3 lines meet.					
Complete the statements.					
(i) In Diagram 3 there are dots where 3 lines meet.	[1]				
(ii) In Diagram $n$ there are dots where 3 lines meet.	[2]				
(d) Find the number of dots where 2 lines meet in Diagram $n$ .					
Answer(d)	[1]				

Question 9 is printed on the next page.

On	The day from Monday to Saturday Caroline buys a newspaper, costing $d$ cents. Sunday she buys a newspaper costing 160 cents. The total amount she spends on newspapers in a week is 430 cents.	
(i)	Write down an equation in $d$ , to show this information.	
	Answer(a)(i)	[1]
(ii)	Solve your equation to find $d$ .	
	Answer(a)(ii) d =	[2]
(iii)	The price of the Sunday newspaper is increased by 15%.	
	Calculate the price of the Sunday newspaper after this increase.	
	Answer(a)(iii) cents	[2]
<b>(b)</b> Pota	atoes cost $p$ cents per kilogram and carrots cost $c$ cents per kilogram.	
(i)	Bernard buys 3 kilograms of potatoes and 2 kilograms of carrots. An expression for the amount he spends is $3p + 2c$ . He spends 92 cents on these items.	
	Write down an equation, in $p$ and $c$ , to show this.	
	Answer(b)(i)	[1]
(ii)	Eleanor buys 2 kilograms of potatoes and 5 kilograms of carrots. She spends 153 cents on these items.	
	Write down an equation, in $p$ and $c$ , to show this.	
	Answer(b)(ii)	[2]
(iii)	Solve your equations to find $p$ and $c$ .	
	Answer(b)(iii) p =	
	<i>c</i> =	[4]

Permission to reproduce items where third-party owned material protected by copyright is included has been sought and cleared where possible. Every reasonable effort has been made by the publisher (UCLES) to trace copyright holders, but if any items requiring clearance have unwittingly been included, the publisher will be pleased to make amends at the earliest possible opportunity.

University of Cambridge International Examinations is part of the Cambridge Assessment Group. Cambridge Assessment is the brand name of University of Cambridge Local Examinations Syndicate (UCLES), which is itself a department of the University of Cambridge.